

### N (A)

# 17 NEST DRIVE

LOWER LEVEL

**Vivarium Existing Conditions** 

TOTAL RSF

73,286 RSF

FLOOR TO FLOOR HEIGHT

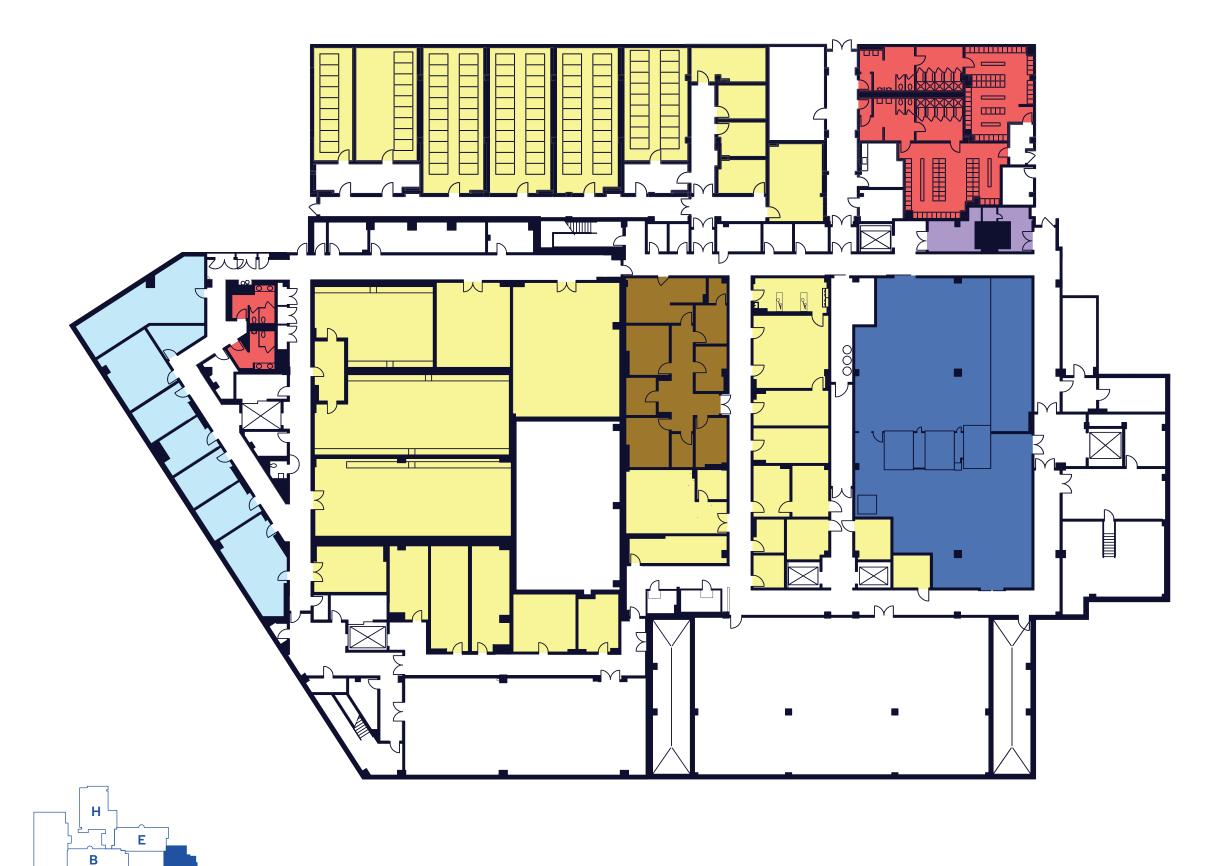
16' 2"

D

#### KEY

Controlled Environment Rooms
Cage Wash Room
Employee Bath & Locker Rooms
Operating Rooms
Autoclave
Lab Space











### 17 NEST DRIVE

#### **GROUND FLOOR**

**Vivarium Existing Conditions** 

TOTAL RSF 56,429 RSF

FLOOR TO FLOOR HEIGHT 16' 2"

LOADING DOCKS

2

#### KEY

Open Office Area

Controlled Environment Rooms

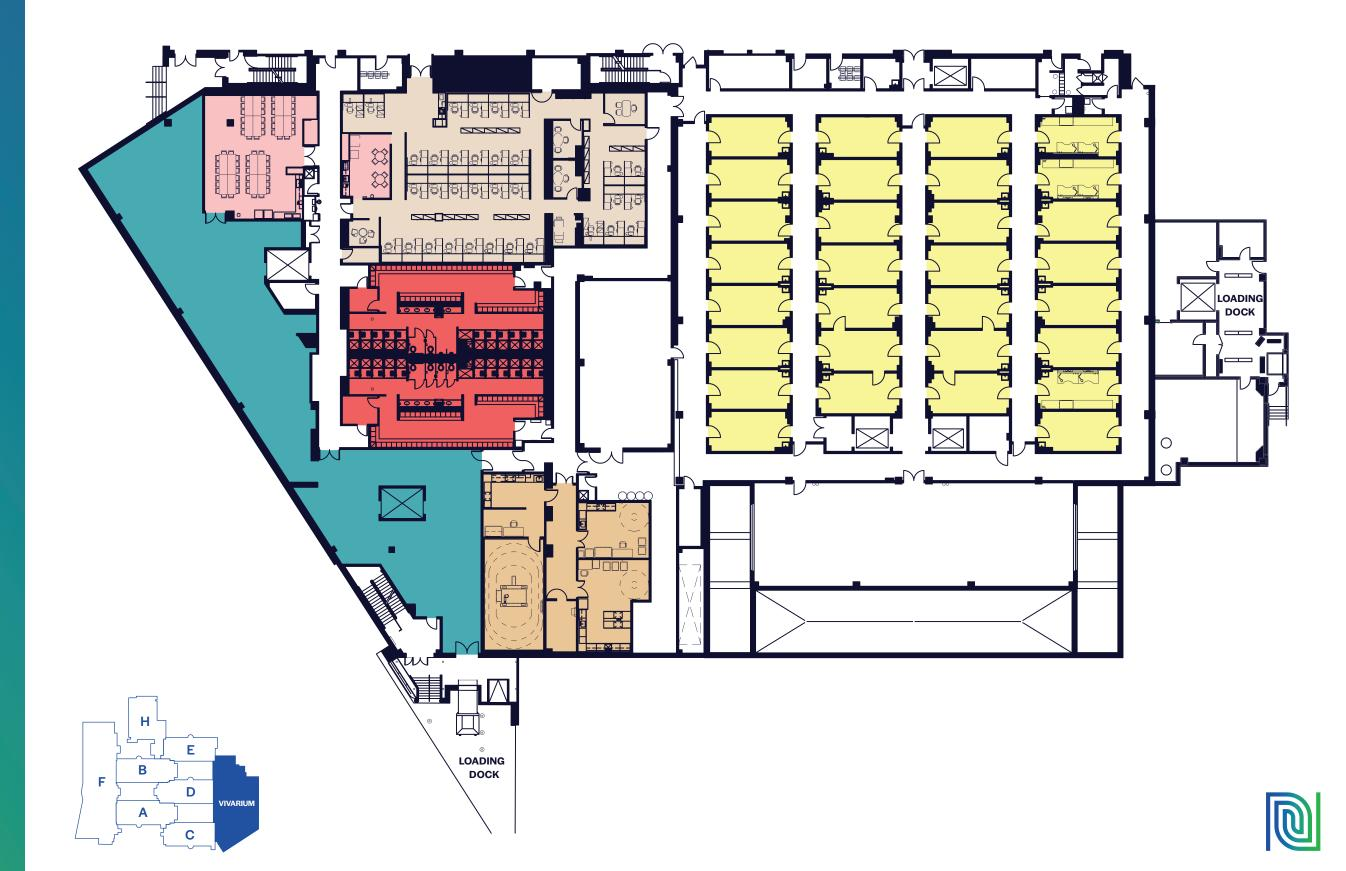
MRI & Procedure Rooms

Employee Bath & Locker Rooms

Café & Break Room

Warehouse









# 17 NEST DRIVE

**FLOOR TWO** 

**Vivarium Existing Conditions** 

TOTAL RSF

53,286 RSF

FLOOR TO FLOOR HEIGHT

16' 2"

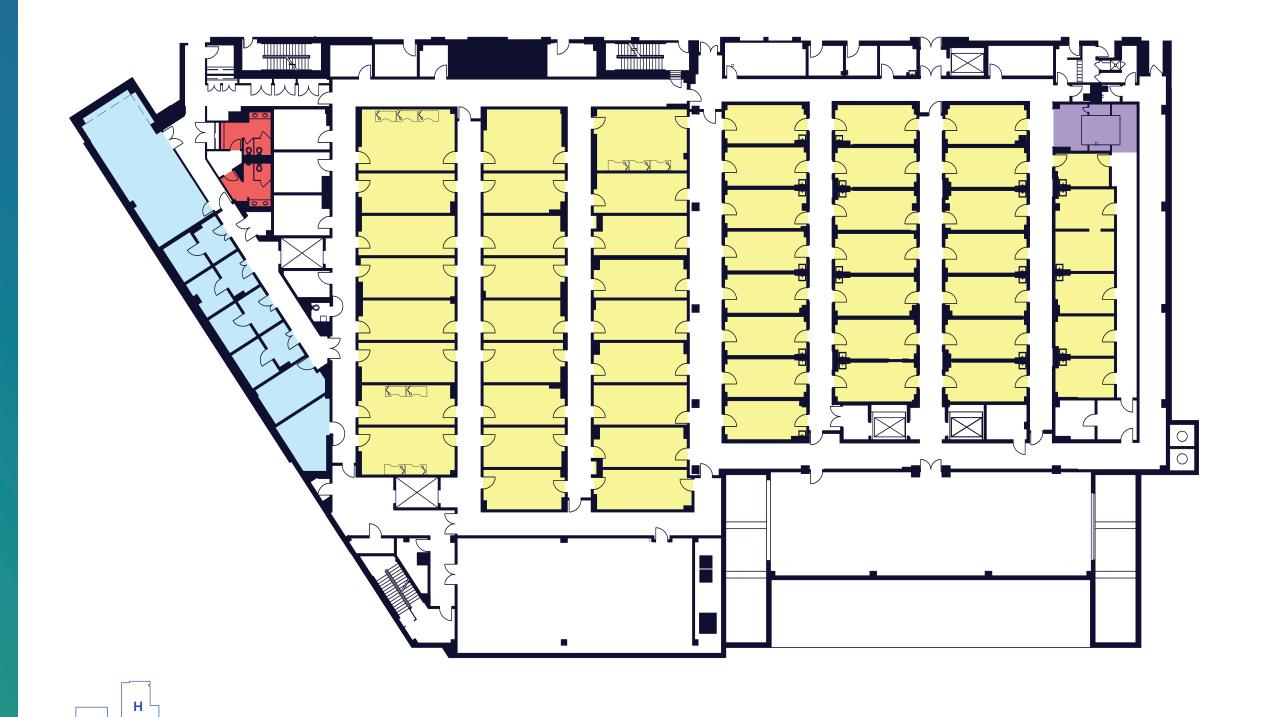
В

D

#### KEY

Controlled Environment Rooms
Employee Bathrooms
Autoclave
Lab Space









### N (A)

# 17 NEST DRIVE

**FLOOR THREE** 

**Vivarium Existing Conditions** 

TOTAL RSF

53,286 RSF

FLOOR TO FLOOR HEIGHT

16' 2"

В

D

#### KEY

Office Area

Controlled Environment Rooms

Employee Bath & Locker Rooms

Rack Wash Room











## 17 NEST DRIVE

**FLOOR FOUR** 

**Vivarium Existing Conditions** 

TOTAL RSF

53,286 RSF

FLOOR TO FLOOR HEIGHT

16' 2"

В

D

#### KEY

Controlled Environment Rooms

Employee Bathrooms

Cagewash Rooms

Autoclave

Lab Space



